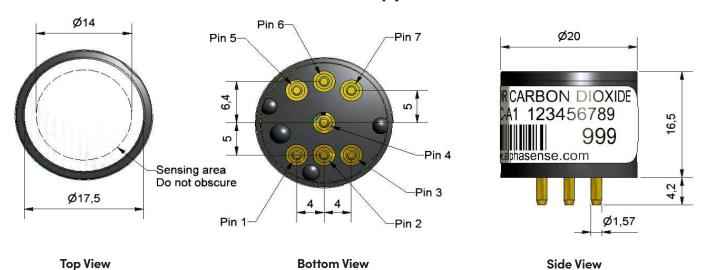


IRC-A1 Carbon Dioxide infrared sensor – pyroelectric detector



Dimensions are in millimetres (+/- 0.1 mm).

Pin out details:

- 1. Lamp return
- 2. Lamp +5V
- 3. +5V Pyro supply
- 4. Detector output
- 5. Reference output
- 6. Thermistor output
- 7. OV Pyro supply and case connection

Notes:

- 1. Dimensions without tolerances are nominal
- 2. Recommended PCB socket: Wearnes Cambion Ltd. code: 450-3326-01-06-00
- 3. Weight: 15g
- 4. Use antistatic precautions when handling
- 5. Do not cut pins
- 6. Do not solder directly to pins
- 7. We suggest this sensor is best used in a fixed site instrument where calibration and measurement can be carried out in-situ, and the sensor is not subject to acute mechanical stress or changes of temperature.

Performance

Maximum power requirements
Minimum operating voltage
Source drive frequency
Active output in N₂ (peak-to-peak)
Reference output in N₂ (peak-to-peak)

Response time (t90) Warm-up time 5.0 VDC, 60mA max. (50% duty cycle source drive) 2.0 VDC, 20mA max. (50% duty cycle source drive)

1.5 to 3 Hz (recommended 2 to 2.25 Hz) 60 - 100mV @ 2.1 Hz, 50% duty cycle

40 - 80mV @ 2.1 Hz, 50% duty cycle

< 40s @ 20°C ambient

To final zero ± 100ppm: < 30 s @ 20°C To specification: < 30 minutes @ 20°C

Lifetime MTBF > 5 years

Key Specifications

Temperature signal
Operating temperature range
Storage temperature range
Humidity range

Integral thermistor (NTC, R_{25} = 3000 Ω B= 3450 K) -20°C to +55°C (linear compensation from -10 to 40°C)

-40°C to +75°C

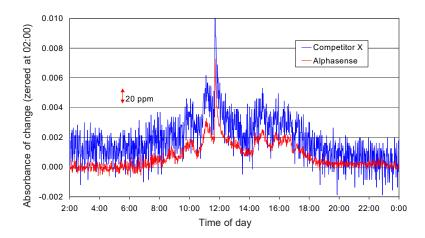
0 to 95% rh non-condensing

Type*	Range (Application)	Accuracy (%FS, using universal linearisation coefficients)	Zero Resolution	Full Scale Resolution	Zero Repeatability	Full Scale Repeatability
IAQ	0 to 5000ppm (IAQ)	1	1ppm	15ppm	±10ppm	±50ppm
Other	0 to 5 % vol (Safety)	1.5	1ppm	100ppm	±10ppm	±500ppm
	0 to 20 % vol (Combustion)	2.5	1ppm	500ppm	±10ppm	±2500ppm
	0 to 100 % vol (Process Control)	4	1ppm	0.5 % vol	±10ppm	±5000ppm

 $^{^{\}star}$ When ordering, select 'IAQ' or 'Other', depending on your application.



Figure 1 Comparison of Resolution

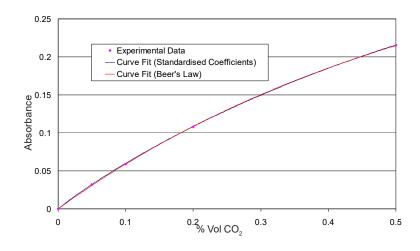


Comparison of resolution of IRC-A1 (red) and competitor's 20mm diameter NDIR cell (blue).

Both cells were operated at 2.25 Hz with the same electronic circuit. Both cells use the same light source and dual pyroelectric detector.

The improved resolution of the IRC-A1 is due to the patent pending optical design.

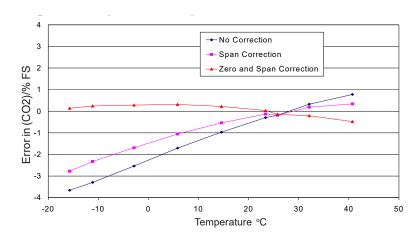
Figure 2 Beer-Lambert Performance



Typical response from 0 to 5000ppm CO₂.

The fit is very close to the theoretical curve, predicted by the Beer-Lambert Law.

Figure 3 Temperature Compensation



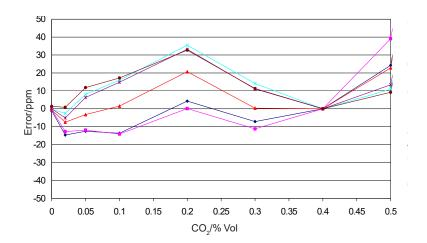
Temperature compensation corrects for temperature error in the detector.

Best compensation includes both span and zero correction; span correction can be a universal correction, but zero temperature correction will vary with each cell.

The graph shows error at 5,000 ppm CO₂.



Figure 4 Linearisation



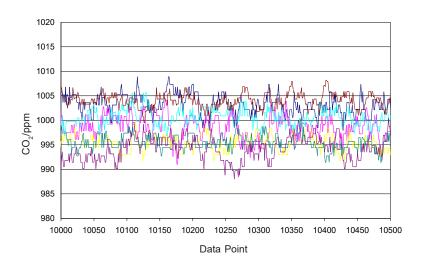
Custom linearisation is not necessary with the IRC-A1.

Using universal linearisation constants, repeatability between cells is very good, allowing easy implementation.

For an IAQ application, a zero and then single calibration at 4,000ppm CO₂ gives the error shown above: less than

2% of reading and typically less than 0.5% of reading for six different IRC-A1 cells.

Figure 5 Resolution



Excellent stability and resolution at 1000ppm CO₂ for the IRC-A1 is achieved by better design, not by using more expensive components.

At the end of the product's life, do not dispose of any electronic sensor, component or instrument in the domestic waste, but contact the instrument manufacturer, Alphasense or its distributor for disposal instructions. NOTE: For applications where fluctuating ambient light will fall on the white dust filter (top of sensor), order with the optional ambient light filter (IRC-AF).

In the interest of continued product improvement, we reserve the right to change design features and specifications without prior notification. The data contained in this document is for guidance only. Alphasense Ltd accepts no liability for any consequential losses, injury or damage resulting from the use of this document or the information contained within.(©ALPHASENSE LTD) Doc. Ref. IRCA1/SEP22