



# LPG-650

### Pulsed laser for time-resolved detector diagnostics



## The LPG can test both the time response of high speed photomultipliers and gating speed of image intensifiers.

The lens control allows the beam to be de-focussed and spread across the detector area and a variable width control for pulse widths between 40 ps to 800 ps. The LPG is also available with a 405 nm laser or a 350 nm UV LED, with other wavelengths available on request.

<b>Product Parameters</b>	Minimum	Maximum
Wavelength λ	645 nm	660 nm
Linewidth Δλ	3 nm	3 nm
Laser Class	Class 1	Class 1
Pulse Energy	8 pJ	100 pJ
Repetition Rate	0 Hz "Single Shot"	300 kHz Self-limited
Trigger Input	$+3.2\mathrm{V}$ High $\Omega$ Input	$+5.5\mathrm{V}$ High $\Omega$ Input
Power Supply	+9 V	+15 V
Supply Current @ +12 V	85 mA (No Trigger)	125 mA
Synch Pulse Output Impedance	50 Ω	50 Ω

#### **Key Attributes**

- Specifically designed for time-resolved diagnostics of high speed optical detectors
- Simple to use with only a trigger input and synch output connector
- A lens control allows the beam to be de-focussed and spread across the detector area
- A variable width control allows pulse widths from 45 ps up to 800 ps

#### **Applications**

- Time response of high speed photomultipliers
- > Gating measurement of image intensifiers

#### **Typical Timing Parameters**

> Trigger: Laser Delay T<sub>tl</sub>\* 46 ns

Synch Delay T<sub>ts</sub> 14 ns

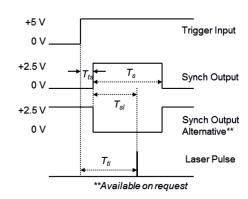
**> Synch:** Laser Delay  $T_{sl}$  32 ns

Pulse Width T<sub>s</sub> 90 ns

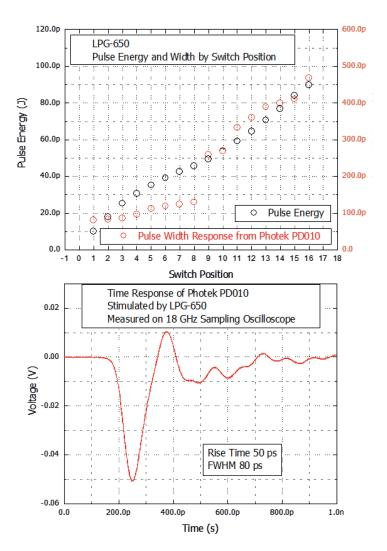
> Jitter: T<sub>tl</sub> Jitter 3 ps r.m.s

T<sub>sl</sub> Jitter 2 ps r.m.s

 $<sup>^{\</sup>star}$  Can be reduced down to a minimum of 29 ns. This will also reduce  $T_{\rm sl}$  to 15 ns.





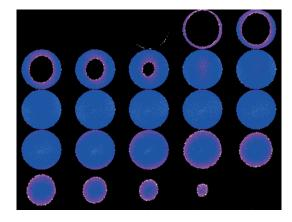


Mechanical		
Height	54 mm (excluding mount post)	
Width	61 mm	
Length	149 mm (approx)	
Weight	260g	
Mounting Post Length (nm)	30, 40, 50, 60*, 80, 100, 120, 150, 200	
Mounting Post Diameter	12 mm*, 20 mm	
Trigger Input Connector	SMA	
Power Supply Connector	SMB	
Synch Output Connector	SMA	

<sup>\*</sup> Standard Issue

#### **Gating Measurement**

The true optical gating of an image intensifier is observed by synchronising the LPG-650 laser pulse with the gate unit, then adjusting the relative delay and stepping the laser through the gate pulse.



This result shows a LPG-650 laser pulse being stepped through a 4 ns gate window generated by a Photek GM200-3N gate unit on a Photek MCP118 image intensifier. Each step represents an extra 200 ps delay on the laser pulse.



#### **About Photek**

Photek is a specialist manufacturer of vacuum based tubes and camera systems for photon detection.

Our product range includes; Camera Systems, Image Intensifiers, Photomultiplier Tubes, Streak Tubes plus a range of associated electronics.

We are experts in large area and ultra-high speed imaging and advanced photon counting camera systems.

Our continuing success is built upon continuous innovation and product development, and by harnessing and applying knowledge to find solutions for all of our customers' applications.

Photek is accredited to ISO 9001 and ISO 14001.







#### Contact Us

Our team of specialist engineers and scientists are ready to discuss your application requirements in depth.

T: +44 (0)1424 850 555

E: sales@photek.co.uk

**Photek Ltd** reserves the right to update and improve this document without prior notice.