Datasheet

PS-15-25-L (AUS)

Power Supply for FEMTO Amplifier Modules

Features	 Regulated stabilization ±15 VDC Low ripple and noise Wide input range switched power supply 	
Safety Instructions	This power supply is exclusively designed for use with FEMTO amplifier modules. Before use, take care to follow general electrical safety rules and notice the information shown in this datasheet and at the type label on the power supply. Do not use visibly damaged power supplies. Do not use this power supply in security relevant applications or in chemically aggressive environment. Do not expose this power supply to unusual mechanical stress or vibrations. During use do not expose the unit to direct sunlight and do not cover it. Respect the general rules for fire prevention. Use in original condition only, do not open, do not repair the unit. When operation is no longer possible or considered to be unsafe, the power supply must be taken out of service and be secured against unintended operation.	
Environmental Protection	FEMTO offers all end users in the EU the possibility to return "end of life" units without incurring disposal charges. If you wish to return a unit for waste recovery, please contact FEMTO for further information. Do not dispose of the unit in a litter bin or at a public waste disposal site.	
Safety and EMI Requirements	The manufacturer declares that this product meets the requirements and the intents of the following standards, normative documents and directives. The unit bears the CE mark. A complete declaration of CE-conformity is available upon request.	
	EN 55022 Class B, EN55024, EN 61000-3-2, EN 61000-3-3, IEC 61000-4-2, IEC 61000-4-3, IEC 61000-4-4, IEC 61000-4-5, IEC 61000-4-6, IEC 61000-4-8, IEC 61000-4-11 RoHS 2011/65 EMC Directive 2004/108/EC Low Voltage Directive 2006/95/EC REACH Directive (EC) No 1907/2006 (SVHC candidate list from Dec. 2011 with 73 substances)	
Specifications	Test conditions	T _A = 25 °C
Input	Input voltage Power consumption, no load Power consumption, max. load Inrush current	100 240 VAC, ±10 %, 47 63 Hz 2.3 W typ. 20 W max. max. 15 A @ 115 VAC, max. 30 A @ 230 VAC
Output	Output voltage Output current Ripple and noise	\pm 15 VDC, \pm 5 % +5 VDC (not connected to the output connector) +500 mA / -300 mA max. 15 mV $_{\rm RMS}$ typ. (@ +500 mA / -300 mA load)
Protections	Insulation voltage, prim./sec. Insulation resistance, prim./sec. Temperature protection Overload protection No load protection	4242 VDC 10 GΩ min. (@ 500 VDC) installed short-circuit-proof idle-running-proof
Case	Material Device socket, main Color Dimensions Weight	plastic housing, screwed small power socket, IEC-60320-C8 black 106 mm x 67 mm x 36 mm (L x W x H) ca. 485 g (including AC power cord)

SOPHISTICATED TOOLS FOR SIGNAL RECOVERY

FEMTO

Datasheet

PS-15-25-L (AUS)

Power Supply for FEMTO Amplifier Modules

Ambient Conditions Storage temperature $-40\,^\circ\text{C...} + 85\,^\circ\text{C}$ Operating ambient temperature $0\,^\circ\text{C...} + 40\,^\circ\text{C}$ Air humidity $0\,^\circ\text{M...} 95\,^\circ\text{M}$

Connector/Cable AC input cord VDE, 2 x 0.75 mm², black

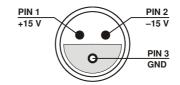
AUS-version AUS-plug, type I AS 3112 (2 pin) to Euro 8, IEC-60320-C7

DC output cord 22AWG, black

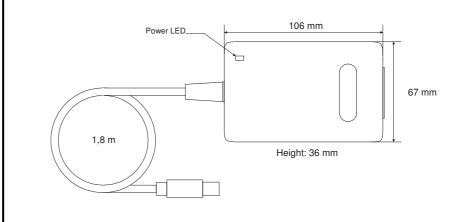
DC output connector Lemo® series 1S, 3-pol

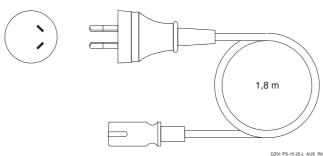
(Mating plug type: FFA.1S.303.CLAC52)

Connector pin assignment



Dimensions





Scope of Delivery

Power supply, AC power cord, datasheet, transport package

FEMTO Messtechnik GmbH Klosterstr. 64 10179 Berlin • Germany Phone: +49 30 280 4711-0 Fax: +49 30 280 4711-11 Email: info@femto.de www.femto.de Specifications are subject to change without notice. Information provided herein is believed to be accurate and reliable. However, no responsibility is assumed by FEMTO Messtechnik GmbH for its use, nor for any infringement of patents or other rights of third parties which may result from its use. No license is granted by implication or otherwise under any patent or patent rights of FEMTO Messtechnik GmbH. Product names mentioned may also be trademarks used here for identification purposes only.

© by FEMTO Messtechnik GmbH · Printed in Germany

SOPHISTICATED TOOLS FOR SIGNAL RECOVERY

FEVITO